


# Drinking Water Portfolio Model Number Matrix





## **TABLE OF CONTENTS**

Matrix Guidelines	2
ezH2O <sup>®</sup> Bottle Filler Models	2
Enhanced ezH2O Bottle Filler — Water Cooler Combos	2
ezH2O Bottle Filler — Water Cooler Combos	3
ezH2O, Other Models	3
ezH2O Liv Residential and Commercial	4
ezH2O In-wall Bottle Filler Models	4
Architectural Fountains with Integral ezH2O	5
Architectural Fountains with ezH2O Retrofit Bottle Filler	5
ezH2O with Architectural Water Cooler	6
ezH2O Outdoor Tubular Bottle Filling Stations	6
Wall Mount Water Cooler Models	7
EZ and EMABF Family Water Coolers	7
Vandal-resistant VRC Water Coolers	8
SwirlFlo <sup>®</sup> and Soft Sides <sup>®</sup> Models	9
SwirlFlo Water Coolers	9
Soft Sides Water Coolers	10
	11
Outdoor Fountains	12
Outdoor Tubular Fountains	12
Outdoor Stone Fountains	12
Legacy Wall and Floor Mount Models	13



All Elkay drinking water solutions are ADA-compliant when properly installed. See product specification sheet for details.



## **MATRIX GUIDELINES**

- Filtered water coolers and bottle fillers begin with an "L."
- **Models ending in "K"** indicate a kit or pick-to-order (PTO) item, which ships in multiple cartons (except for EZWSRK and LZWSRK models).
- **Standard "TL" bi-level design** is left-high/right-low. "TLR" indicates a bi-level reverse configuration with left-low/right-high. EZS and LZS units feature a versatile design that accommodates both.
- "G" or "GRN" indicates a green, high-efficiency refrigeration system.
- Units with "F" indicate glass filler prepped and require purchase of the glass filler accessory (LK1110 and LK1114) to be field installed. Models with a back or recessed design, such as EHFSA and EFRC, use the LK109A glass filler, which is factory installed.
- "BL" means blank.
- "VR" indicates vandal-resistant model.



### ezH2O<sup>®</sup> BOTTLE FILLER MODELS

### Enhanced ezH2O Bottle Filler — Water Cooler Combos

LZS TL 8 WS L P		
	PACKAGI	NG
	P =	One-box Packaging
	COOLER	CABINET FINISH
	L =	Light Gray Granite
	S =	Stainless Steel
	BOTTLE F	ILLER
	WS =	
	8 =	
	CONFIGU	
	BL =	
	TL =	
	FAMILY	
	LZS =	Filtered
		Thereu



#### ezH2O Bottle Filler — Water Cooler Combos

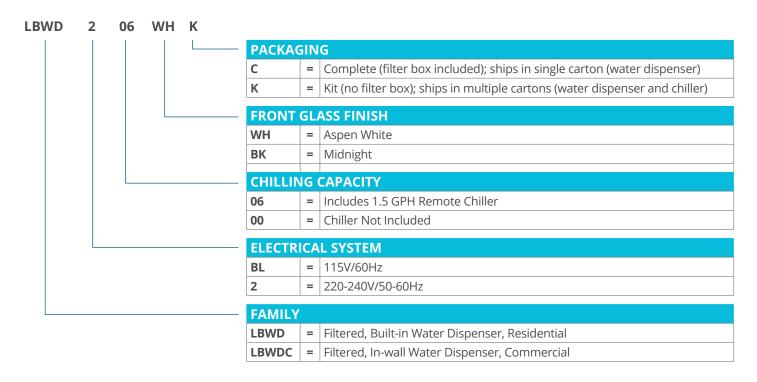
LZS TL 8 WS VR L 2 K						
РАСКАО	ING					
К	=					
	CAL					
		SYSTEM				
BL	=					
2	=	220V/50Hz				
3	=	220V/60Hz				
	CA	BINET FINISH				
L	=	Light Gray Granite				
S	=	Stainless Steel				
BL	=	Stainless Steel (VRC/LVRC models only)				
BUBBLE	R SI					
VR	BUBBLER STYLE   VR = Optional VR Bubbler (except VRC models)					
BL	= Standard Bubbler (VR on VRC/LVRC models; Flexi-Guard <sup>®</sup> on others)					
BOTTLE	BOTTLE FILLER					
WS	NS = Water Station					
CHILLIN	G C	ΑΡΑΟΙΤΥ				
8	=	8.0 GPH Refrigeration System				
G8	=	GRN 8.0 GPH Refrigeration System (EZS/LZS models)				
D	=	Non-refrigerated Single				
DD	=	Non-refrigerated Bi-Level				
CONFIG	URA					
BL	=	Single Unit				
TL	=	Bi-level Unit (left-high/right-low); EZS/LZS have versatile design				
TLR	=	Bi-level Reverse Unit (left-low/right-high)				
FAMILY						
TAMILY		Non filtered (2) Sensor operated Publiers (1700 - Filtered				
EZOO	<b>EZOO</b> = Non-filtered, (2) Sensor-operated Bubblers / <b>LZOO</b> = Filtered, (2) Sensor-operated Bubblers					
EZS						
EMABE						
VRC	=	Non-filtered VR / LVRCGRN = Filtered VR				
VRCGRN	=	Non-filtered GRN / LVRCGRN = Filtered GRN				
AKCOKI						

#### Other ezH2O Bottle Filler Models:

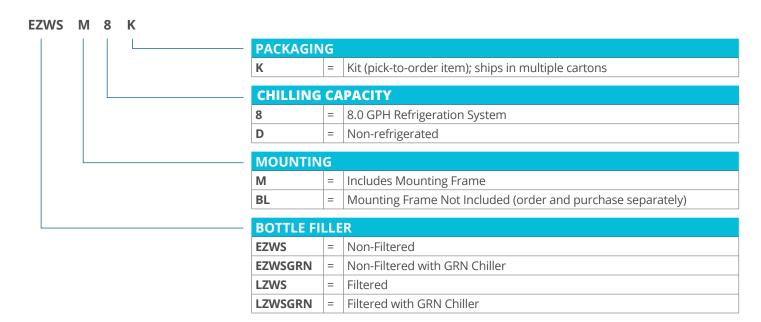
- **EZWSRK** = Non-filtered Retrofit / **LZWSRK** = Filtered Retrofit
- **EZWSSM** = Non-filtered Surface Mount / **LZWSSM** = Filtered Surface Mount
- **EMASM** = Non-filtered Mechanical Surface Mount
- EMASMB = Non-filtered Mechanical Surface Mount Battery-powered with Visual Monitor / LMASMB = Filtered
- **EZ8WSSSMC** = Non-filtered Refrigerated Surface Mount / **LZ8WSSSMC** = Filtered Refrigerated Surface Mount
- **DSSBF8S** = Filtered Refrigerated Floor Standing Bottle Filling Station



### ezH2O Liv Residential and Commercial

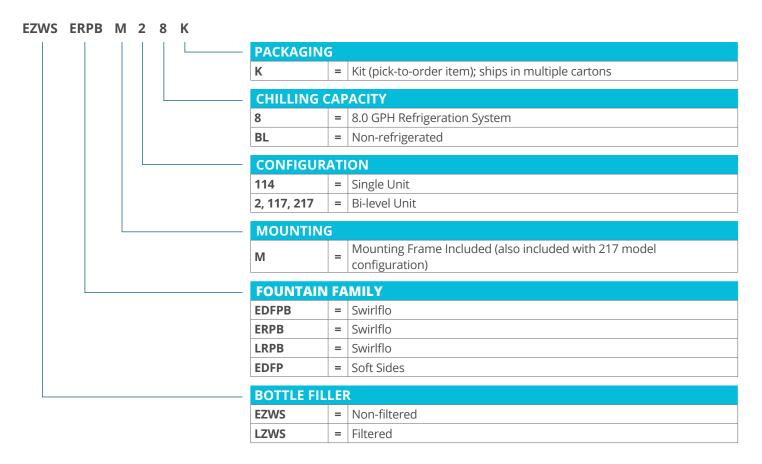


#### ezH2O In-Wall Bottle Filler Models

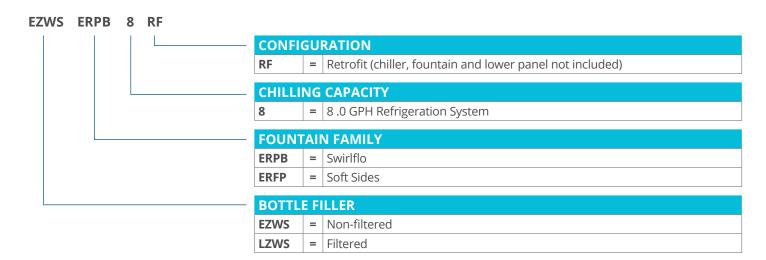




### Architectural Fountains with Integral ezH2O

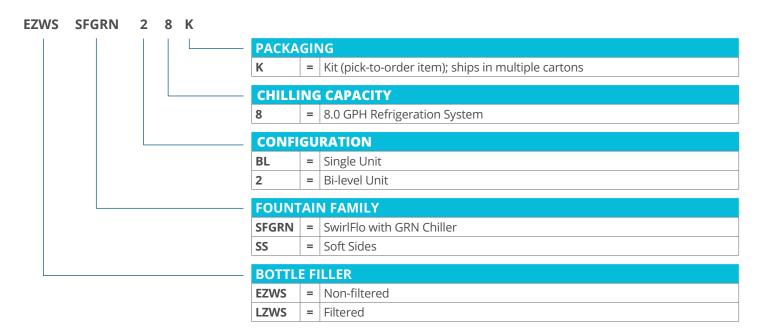


#### Architectural Fountains with ezH2O Retrofit Bottle Filler





### ezH2O with Architectural Water Cooler



#### ezH2O Outdoor Tubular Bottle Filling Stations

LK4420BF	1U	FRK	BLU								
				FINISH							
				BGE	=	Beige	ORN	=	Orange		
				BLK	=	Black	PUR	=	Purple		
				BLU	=	Blue	RED	=	Red		
				BRN	=	Brown	TER	=	Terracotta		
				EVG	=	Evergreen	WHT	=	White		
				GRY	=	Gray	YLW	=	Yellow		
				FREEZE-RI	SIS	STANT OPTION					
				BL	=	Standard (ships in single ca	irton)				
				FRK	=	Freeze-resistant ("K" indicates the complete model); ships in multiple cartons					
				CONFIGURATION							
				1L	= Single Bottle Filler, Lower Height Location						
				1M	=	Single Bottle Filler, Middle Height Location					
				1U	=	Single Bottle Filler, Upper H	leight Loca	tion			
				DB	=	Includes Pet Fountain					
				MODEL							
				LK4400BF	=	Single Pedestal					
				LK4405BF	=	Single Wall Mount ADA					
				LK4410BF	=	Single Pedestal					
				LK4420BF	=	Dual ADA Pedestal					
				LK4430BF	=	Triple ADA Pedestal					
				LK4481BF	=	Hands-free Foot Pedal Acce compatible with select mod					



## WALL MOUNT WATER COOLER MODELS

### EZ and EMABF Family Water Coolers

ZS TL VR 8 L F 2JO C						
РАСКАО						
С	=	Complete Bi-level Unit				
BL	=	Singles will be blank; Bi-level Unit; One-side replacement only				
ELECTR	CA	L SYSTEM				
BL	=	115V/60Hz				
2JO	=	220V/50Hz				
ЗЈО	=	220V/60Hz				
GLASS F	ILL	ER OPTION				
F	=	Prepped for Glass Filler (order and purchase separately)				
BL	=	Not Prepped for Glass Filler				
	R CA	ABINET FINISH				
L	=	Light Gray Granite				
S	=	Stainless Steel				
CHILLIN	CHILLING CAPACITY					
8	=	8.0 GPH Refrigeration System				
G8	=	GRN 8.0 GPH Refrigeration System (EZS/LZS models only)				
D	=	Non-refrigerated, Single				
DD	=	Non-refrigerated, Bi-level				
BUBBLE	R S	TYLE				
VR	=	Optional VR Bubbler (except VRC models)				
BL	=	Standard Bubbler (VR on VRC/LVRC models; Flexi-Guard on others)				
CONFIG	UR	ATION				
BL	=	Single Unit				
TL	=	Bi-level Unit (left-high/right-low); EZS/LZS have versatile design				
TLR	=	Bi-level Reverse Unit (left-low/right-high)				
FAMILY						
EZS	=	Non-filtered / <b>LZS</b> = Filtered				
EZO(S)	=	Non-filtered, (1) Sensor-operated Bubbler				
EZOO(S)	=	Non-filtered, (2) Sensor-operated Bubblers				
EMABF	=	Non-filtered / LMABF = Filtered				
LZO(S)	=	Filtered, (1) Sensor-operated Bubbler				
LZOO(S)	=	Filtered, (2) Sensor-operated Bubblers				



### Vandal-resistant VRC Water Coolers

LVRC T	L SC FR	8 S F 2JO C			
			PACKAGI	NG	
			С	=	Complete Bi-level Unit
			BL	=	Singles will be blank; Bi-level Unit; One-side replacement only
			ELECTRIC	AL	SYSTEM
			BL		115V/60Hz
			2JO	=	220V/50Hz
			3JO	=	220V/60Hz
			GLASS FII	.LE	R OPTION
			F	=	Prepped for Glass Filler (order and purchase separately)
			BL	=	Not Prepped for Glass Filler
				C / F	BINET FINISH
			S		Stainless Steel (not noted on (L)VRCGRN models)
			CHILLING		
			8		8.0 GPH Refrigeration System
			D		Non-refrigerated Single
			DD	=	Non-refrigerated Bi-level
			FROST RE	SIS	TANCE
			FR	=	Optional Frost Resistance (includes heater strip)
			BL	=	Frost Resistance Not Included
			LOUVER	SCR	REENS
			SC	=	Includes Louver Screens
			BL	=	Louver Screens Not Included
			CONFIGU	RA	TION
			BL	=	Single Unit
			TL	=	Bi-level Unit (left-high/right-low)
			TLR	=	Bi-level Reverse Unit (left-low/right-high)
			FAMILY		
			LVRC	=	Filtered VR
			LVRCGRN	=	Filtered GRN
			LVRCHD	=	Filtered
			VRC	=	Non-filtered VR
			VRCGRN	=	Non-filtered GRN

= Non-filtered VR 14 Gauge

VRCHD



## SWIRLFLO® AND SOFT SIDES® MODELS

### SwirlFlo Water Coolers

ERPB M V 28 2 RA K	
РАСКАӨІ	ING
К	= Kit (pick-to-order item); ships in multiple cartons
CONFIGU	URATION
RA	= Bi-level Reverse Unit (left-low/right-high)
BL	= Standard Bi-Level Unit (left-high/right-low)
ELECTRIC	CAL SYSTEM
BL	= 115V/60Hz
2	= 220V/50Hz
3	= 220V/60Hz
CHILLING	G CAPACITY
8	= Single 8.0 GPH
28	= Bi-level 8.0 GPH
BUBBLER	R STYLE
V	= Optional VR Bubbler (except VRC models)
BL	= Standard Bubbler (VR on VRC/LVRC models; StreamSaver <sup>™</sup> Flexi-Guard on GRN models; standard Flexi-Guard on others)
MOUNTI	ING
М	= Includes Mounting Frame
BL	= Mounting Frame Not Included (order and purchase separately)
FAMILY	
ERPB	= Non-filtered
ERPBGRN	I = Non-filtered GRN
ENOB	= Non-filtered Sensor-activated
LRPB	= Filtered

**LRPBGRN** = Filtered GRN



### **Soft Sides Water Coolers**

ERFP M VR 8 2 F RA K					
	AGING				
К	= Kit (pick-to-order item); ships in multiple cartons				
CON	IGURATION				
RA	= Bi-level Reverse Unit (left-low/right-high)				
BL	= Standard Bi-level Unit (left-high/right-low)				
GLAS	S FILLER OPTION				
F	= Prepped for Glass Filler (order and purchase separately)				
BL	<b>BL</b> = Not Prepped for Glass Filler				
ELEC	TRICAL SYSTEM				
BL	= 115V/60Hz				
2	= 220V/50Hz				
3	= 220V/60Hz				
CHIL	ING CAPACITY				
8	= Single 8.0 GPH				
28	= Bi-level 8.0 GPH				
BUBB	ELER STYLE				
VR	= Optional VR Bubbler				
BL	= Standard Flexi-Guard Bubbler				
ΜΟυ	NTING				
М	= Includes Mounting Frame				
BL	= Mounting Frame Not Included (order and purchase separately)				
FAMI	Y				
ECRSF					
ERFP	= Non-filtered				
ERO	= Non-filtered Sensor-activated				
LCRSF	= Filtered Slimline				
	Ethere defined				

LNFE

LNTE

Filtered SingleFiltered Bi-level



### SwirlFlo and Soft Sides Fountains

EDFPB M	V 117 FP RA C					
		PACKAG	IN	G		
		С	=	Complete Fountain		
		К	=	Kit (pick-to-order item); ships in multiple cartons; Freeze-resistant		
		CONFIG	UR	ATION		
		RA	=			
		BL	=			
		EDEEZE		DTECTION OR GLASS FILLER OPTION		
		FP	=	Freeze Protection		
		F	=			
		BL	=	No Option Included		
		OPTION	S			
		114	=	Single SwirlFlo (EDFPB)		
		117	=			
		210	= Short (non-ADA) Single Soft Sides (EDFP)			
		214	= Single Soft Sides (EDFP)			
		217	=			
		314	=	Single Slimline <sup>®</sup> Soft Sides (ECDFPW)		
		14	=			
		17	=			
		214	=			
		217	=	Bi-level Soft Sides 14 Gauge (EHW)		
		BUBBLE	R S	TYLE		
		V	=	Optional VR Bubbler (except VRC models)		
		BL	=	Standard Flexi-Guard Bubbler		
		MOUNT	INC	5		
		М	=			
				No Mounting Included (must purchase in-wall carrier separately, except		
		BL	=	for models EDFP210C, EDFP214, EDFPB114C and ECDFPW)		
		FAMILY				
L		EDFPB	=	Non-filtered SwirlFlo		
		EDFPBW	=			
		EDFP	=			
		ECDFPW	=			
		EHW	=			
		L		-		

**NOTE:** The Premium Composite models are indicated with an R, such as EDFP214RC and EDFPVR217RFPK.



## **OUTDOOR FOUNTAINS**

### **Outdoor Tubular Fountains**

4405 FRK RED								
FINISH								
BGE	=	Beige		ORN	=	Orange		
BLK	=	Black		PUR	=	Purple		
BLU	=	Blue		RED	=	Red		
BRN	=	Brown		TER	=	Terracotta		
EVG	=	Evergr	een	WHT	=	White		
GRY	=	Gray		YLW	=	Yellow		
OPTION	S							
BL	=	Standa	ard; ships in single	carton				
DB	=	Pet Fo		5				
FRK	=	Freeze	-resistant ("K" indi	cates complete model)				
SFRK	=	Sanita	ry Freeze-resistant	: ("K" indica	tes o	complete model)		
MODEL								
LF4430		=	Triple ADA Pedes	tal				
LK4400		=	Single Pedestal					
LK4405		=	Single Wall Moun	t ADA				
LK4410		=	Single Pedestal					
LK4420		=	Dual ADA Pedesta	al				
LK4460YH	HB	=	Yard Hydrant witl	h Hose Bib				
LK4461YH	ILH	B =	Yard Hydrant witl	h Locking H	lose	Bib		
LK4470N	LHB	=	Non-locking Hose	e Bib Acces	sory	(replaces 97887C)		
LK4471LF	B	=	Locking Hose Bib	Accessory	(rep	laces 97889C)		

### **Outdoor Stone Fountains**

LK4590 SFR (4590 FR FOUNTAIN)

OPTION	OPTIONS				
BL	=	Standard; ships in single carton			
FR	=	Freeze-resistant; ships in multiple cartons			
SFR	=	Sanitary Freeze-resistant; ships in multiple cartons			
MODEL					
LK4590	=	Single ADA Pedestal Arm			
LK4591	=	Single Pedestal (not ADA)			
LK4592	=	Single Wall Mount (not ADA)			
LK4593	=	Single Wall Mount ADA			
LK4595	=	Dual ADA Pedestal			



## **LEGACY WALL AND FLOOR MOUNT MODELS**

F 3Y	<i>y</i> =	DACKAC									
		PACKAG				the last					
		К				· ·					
		BL	=	Singles will be blank; Bi-level Unit; One-side replacement only; ships in single carton							
		ELECTRI	CAL	SYSTEM							
		BL	=	115V/60Hz							
		2(Y/Z) (JO	) =	220V/50Hz							
		3(Y/Z) (JO	)) =	220V/60Hz							
		OPTION	IS								
		F	_	Prepped for Glass Filler (order an	nd p	burch	ase	separately) (except EHFSA and			
		r	-	ESWA models)							
		F	=	Glass Filler Included (LK109A, EH	IFSA	and	ESV	VA models)			
		Р	=	Foot Pedal Activation							
		К	=	Backpanel Included							
		BL	=	= Not Prepped for Glass Filler							
		COOLER	LER CABINET FINISH								
		L	=	= Light Gray Granite							
		S	=	Stainless Steel							
		Т	=	Sandalwood							
		CHILLIN	IG C	APACITY							
		3	= 3	0 GPH Refrigeration System		14	=	14.0 GPH Refrigeration System			
		4	= 4	0 GPH Refrigeration System		16	=	16.0 GPH Refrigeration System			
		5	= 5	0 GPH Refrigeration System		20	=	20.0 GPH Refrigeration System			
		8	= 8	0 GPH Refrigeration System		D	=	Non-refrigerated			
		10	= 1	0.0 GPH Refrigeration System							
		FAMILY	1								
		EWA	= N	on-filtered Deluxe Wall Mount Sing	gle /	LWA	E =	Filtered version			
		EWTLA	= N	on-filtered Deluxe Wall Mount Bi-Le	.evel	/ <b>LW</b>	/TL/	<b>A</b> = Filtered version			
		EWCA	= N	on-filtered Compact Wall Mount / L	LWC	CE = F	ilte	red version			
		HEW	= N	on-filtered Slant Front Compact Wa	all N	lount					
		ESWA	= N	Non-filtered Simulated Semi-recessed							
		EHFSA	= N	Non-filtered ADA Wall Mount / <b>OHFA</b> = VR							
		FD700	= N	on-filtered Space-ette® Floor Moun	nt / <b>L</b>	FDE	= Fi	Itered version			
		EFA		Non-filtered Deluxe Floor Mount / <b>LFAE</b> = Filtered version							
		EFHA	= N	on-filtered Deluxe Floor Mount Hot	t an	d Col	d				
		EFO	=   N	on-filtered Deluxe Floor Mount Sen	nsor	r-activ	/ate	ed			
				on-filtered Deluxe Floor Mount Wa on-filtered Deluxe Floor Mount Cor							



#### About Elkay

For more than 101 years, Elkay<sup>®</sup> Manufacturing has been making innovative products and providing exceptional customer care. Family owned since 1920, Elkay began by making residential butler and pantry sinks. Today, the company has grown to include faucets, foodservice fixtures, water delivery products and architectural millwork in addition to world-class sinks. We are proud to be America's No. 1 selling kitchen sink company, as well as a leading manufacturer of award-winning water delivery products, including the ezH2O<sup>®</sup> bottle filling station.

Like your family, Elkay has values and traditions that endure. We take pride in offering reliable products that inspire change and leave the world a better place for generations to come. Headquartered in Downers Grove, Illinois, Elkay is American owned and operated providing thousands of jobs that support our families and communities.