distributed by **RESTROOM DIRECT**

704.937.2673

www.**RestroomDirect**.com

DATA SHEET machflow

M09A-UL / M09AB-UL / M09AC-UL / M09ACS-UL

General Description

- High speed hand dryer recommended for very high traffic areas.
- ADA-Compliant with recessed kit.
- Maximum robustness and vandal-proof.
- GreenSpec approved & offering LEED Credits.

Components & Materials

- M09A-UL: 1/16" (1.5 mm) thick one-piece steel cover; white epoxy finish
- M09AB-UL: 1/16" (1.5 mm) thick one-piece steel cover; black epoxy finish
- M09AC-UL: 1/16" (1.5 mm) thick one-piece stainless steel cover; bright finish
- M09ACS-UL: 1/16" (1.5 mm) thick one-piece stainless steel cover; satin finish

Cover fixed to the base with 2 vandal-proof lock screws and lock with special key wrench.

- BASE PLATE: Fire retardant UL 94V0 plastic base, with four Ø 7/32" (6 mm) holes for wall mounting. Includes silent-blocks to damp mechanical vibrations.
- ADJUSTABLE MOTOR: High pressure universal brush, fully adjustable (19,000-28,000 rpm) potentiometer, Class A.
- HEATING ELEMENT: 250 Watts waved wire Ni-Cr heating that incorporates a self-resettable thermal cut-off at 180°F.
- ADJUSTABLE SENSOR: electronic infrared detection sensor with fully adjustable (2"-8") potentiometer. Includes polycarbonate viewing windows.
- Automatic disconnection system after 60 seconds of continuous use.

Technical Specifications

Voltage - 100-120V; 208V; 220-240V	Total power - 450-1,300 W	
Frequency - 50/ 60 Hz	Motor Power - 400-1,050 W	
Insulation - Grounding required (Class I)	Heating element: 50-250 W	
Dimensions - 13"H x 8 3/8"W x 6 11/16"D	Consumption 6.4-10 A (120 V) 3.2 -5 A (220 V)	
Weight - 11,24 Lbs.	r.p.m 19,000-28,000 rpm	
Effective airflow - 68 - 108 CFM	Air temperature - (at 4″ distance/ T amb. 70 °F) 106 °F	
Max air velocity - 203 mph / 18.000 LFM	Drying time - 10 - 15 sec	
Protection level - IP23	Noise level (at 79″) - 67 - 74 dBA	

Mounting -

Surface-mounted: not ADA compliant Recessed (with recessed kit): ADA compliant

CE

Operation

Place the hands under the air outflow valve. The dryer will start automatically, and go on with no interruption as long as the hands are kept in the detection range of the sensor. The appliance will stop 2 seconds after the hands are removed from the airflow.



material steel finish

M09A-UL

white epoxy

a mediclinics company

code

Hand Dryer Technology At the Leading Edge



code M09AB-UL

material steel finish black epoxy



code M09AC-UL

material stainless steel AISI 304 finish bright

code M09ACS-UL

material stainless steel AISI 304 finish satin
















Saniflow Corp reserves the right to make changes and/or modifications to the products and their specifications without warning or notice.

For further info please contact SANIFLOW on: Toll free: 1-877-222-9125 or visit our website at www.saniflowcorp.com Tel: +1 (305) 424 2433 Fax: +1 (305) 424 2435 · sales@saniflowcorp.com





Installation

Verify all rough-in dimensions prior to installation. Hand dryers require a dedicated circuit and must be properly grounded. a GFCI (Ground fault circuit interrupter) is recommended. One side of dryer show be mounted to a stud.

Certificates & Qualifications

Unit shall be UL and CSA approved, according to UL 499, 13th Edition; CSA C22.2 standars and GreenSpec approved.

N° dryers to be fitted

- In toilet areas with a normal frequency of use and only one wash-basin: 1 dryer.
- In toilet areas with a normal frequency of use and more than one wash-basin: 1 dryer for each 2-3 wash-basins.
- In toilet areas with multiple wash basins: 4 wash basins: 2 dryers; 1 row of 6 wah basins: 2-3 dryers; 1 row of 8 wash basins: 3 dryers.

Ideal location

Between the wash-basin and exit. It is not recommended to install dryer between wash-basins, next to urinals, lavatories and showers. If installing automatic dryers over marble surface or ledge, the minimum distance from the dryer to the ledge must be 15-3/4". It is recommended that hand dryers be distributed throughout the washroom area to avoid overcrowding.

Guide specification

Surface-mounted hand dryer shall have a one piece steel cover with white epoxy finish (M09A-UL), or steel cover with black finish (M09AB-UL), or stainless steel cover with bright finish (M09AC-UL), or stainless steel cover with satin finish (M09ACS-UL). Hand dryer shall include a fire resistant UL V0 plastic base, fully adjustable (2" to 8") infrared sensor potentiometer and fully adjustable (19,000 - 28,000 RPM) universal brush motor. Dryer shall operate at 67-74 dBA while delivering 68-108 CFM of air at 106 °F and 203 mph as maximum air velocity (Max - 18,000 LFM) during user controlled drying cycle. Dryer shall have a total power of 450-1,300 W with a consumption of 6.4 to 10 A.

Unit shall be UL and CSA approved, according to UL 499, 13th Edition, CSA C22.2 standards, and GreenSpec approved.

Overall dimensions:

Recommended heights

x To top of machine

z To sensor top

y To mounting brackets

from floor

13"H x 8 3/8"W x 6 11/16"D (330 mm x 213 mm x 170 mm) Weight: 11,24 Lbs. (5,1 Kg)

Male

59"/150 cm

57-1/2" / 146 cm

46-1/8" / 117 cm

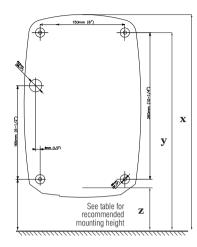
Female

57-1/8" / 145 cm

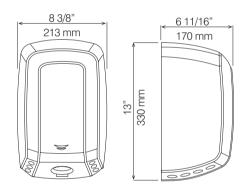
55-1/2" / 141 cm

44-1/8" / 112 cm

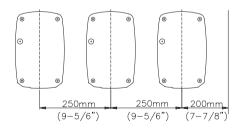
MOUNTING



M09A-UL/M09AB-UL/M09AC-UL/M09ACS-UL



Serial mounting



Job:	Architect / Engineer:	City / State / Country:
Model number:	Contractor:	Date:
Variations:	Customer / Wholesaler:	Quantity:

Child

47-5/8" / 121 cm

36-1/4" / 92 cm

49-1/4"/125 cm 51-1/8"/130 cm

Disabled

49-5/8" / 126 cm

38-1/4"/97 cm

Saniflow Corp reserves the right to make changes and/or modifications to the products and their specifications without warning or notice.

For further info please contact SANIFLOW on: Toll free: **1-877-222-9125** or visit our website at **www.saniflowcorp.com** Tel: +1 (305) 424 2433 Fax: +1 (305) 424 2435 · **sales@saniflowcorp.com**