

Linea Series Features - Faucet and Soap

- · Sleek lines and curved-edged design pairs with Verge[™] soap model 6-3500
- Matching faucet and soap designs that integrate seamlessly with Bradley lavatories**
- \cdot Chrome-plated cast brass construction with optional in-stock PVD finishes*
- \cdot Sensing optimized to eliminate false activations and maximize battery life
- Vandal-resistant construction includes concealed sensor package, durable PVD finish options, and anti-rotational locking nut
- · Patents Pending

Faucet Key Features

- Touch-free dual-sensor activation
- · Multiple low flow laminar options
- · Spout reach designed to optimize handwashing space
- · Battery standard or optional AC plug-in adapter with battery backup
- · Centershank, anti-rotational locking nut
- · Low battery LED indicator with sensor package
- · Consistent parts platform across all Verge faucet designs
- Cast brass spout construction with durable, environmentally-friendly finishes*

Specification

Sleek lines and curved-edged design pairs with soap model 6-3500 and integrates seamlessly with Bradley lavatories**. Touch-free, dual-sensor activation with time of flight and diffuse reflective sensors that work in tandem to detect and confirm the user's presence, eliminating false activations. Battery pack standard or optional AC adapter with battery back-up. Faucet shall feature chrome-plated cast brass construction with optional in-stock PVD finish. Low-flow laminar device options available to conserve water. Vandal-resistant construction includes concealed sensor package, vandal-resistant laminar flow device, durable PVD finish options, and anti-rotational locking nut.

Overall Dimensions

- · Height: 5-1/2" (140 mm)
- · Reach: 4-11/16" (119 mm) to flow device
- · Reach: 5-5/8" (142 mm) to sensor centerline

Compatible Bradley Products

- <u>Verge Deck-Mounted Soap Dispenser Linea Series</u>
- <u>Verge Lavatory Systems</u>**
- ELX Lavatory Systems**
- · LD-3010 OmniDecks**

Verify all rough-in dimensions prior to installation. Consult local and national codes. Conformity and compliance to local and national codes is the responsibility of the installer.

Page 1 of 4 6/11/2020 This information is subject to change without notice. Bradley_Faucets_Linea_S53-3500



Finishes

_	Polished Chrome
	Brushed Black Stainless*
	Brushed Stainless*
	Brushed Bronze*
	Brushed Brass*
	Brushed Nickel*

*PVD Finishes, see PVD Finishes section on Page 2.

Product Compliance

Listed by IAPMO R&T to

- Uniform Plumbing Code (UPC)
- · National Plumbing Code of Canada
- · International Plumbing Code (IPC)
- · ASME A112.18.1/CSA B125.1
- NSF/ANSI/CAN 61

UPC

Complies with

- · ADA
- · ICC/ANSI 117.1



Serves the American Disabilities Act and ICC/ANSI 117.1 guidelines, citatiions 309.4, 606.4 when installed according to these requirements

Consult local codes and standards.

© 2020 Bradley P.O. Box 309, Menomonee Falls, WI 53052-0309 800 BRADLEY (800 272 3539) +1 262 251 6000 bradleycorp.com

Listed by NSF International to

· NSF/ANSI 372





Operation

- · Touch-free dual sensor activation
- · Standard 11 second max run time per activation
- · Standard 11 second auto system rinse if not activated within 24 hours
- · Option for manual flush
- Low flow options 0.35 gpm (1.3 Lpm), 0.05 gpc (0.25 Lpc) or 0.50 gpm (1.9 Lpm), 0.09 gpc (0.35 Lpc)
- · Laminar flow device

Sensor

- · Dual sensor detects user's hand within a 4" detection range
- First sensor is always operating but does so under low power settings, while the second sensor is more accurate in its detection, minimizing false activations
- · After the first sensor detects the presence of something, the second sensor is activated to ensure accurate activation of the fixture
- \cdot Sensors work in tandem to adapt to light, color, and optimize battery life
- · Sensor has a narrow cone to prevent simultaneous activations with the soap dispenser

Indicator Lights

- · Power ON: Flashes red for 1.5 seconds
- · Water dispense activation: Single flash green light
- · Low power indication: Continuously flashing green light

Power Source

Standard Equipment

- · Battery box
- · 4x AA alkaline batteries included
- · Battery life alkaline up to 250,000 cycles per set
- · Easily convert from battery only to AC adapter
- Low battery indicator with sensor package

Optional Equipment

- · Single AC adapter or AC adapter splitter kit (ordered separately)
- Splitter kit powers up to 4 faucets or combination of 4 faucets and soap dispensers
- 120V AC/6V DC plug-in adapter requires 120V/220V, 50/60Hz power source
- · Battery box converts to battery back-up when using AC adapter

Verify all rough-in dimensions prior to installation. Consult local and national codes. Conformity and compliance to local and national codes is the responsibility of the installer.

Page 2 of 4 6/11/2020 This information is subject to change without notice. Bradley_Faucets_Linea_S53-3500

Mounting

- · Requires 1-1/4" to 1-3/8" centershank drilling
- · Faucet comes with anti-rotational connection

Materials

Faucet comes in chrome-plated cast brass construction with optional in-stock PVD finishes $\!\!\!\!^*$

* PVD Finishes

Physical Vapor Deposition is an intricate, environmentally friendly finishing process that molecularly bonds the finish to the faucet, creating a very hard, durable surface that will not corrode, discolor, or tarnish

Vandal Resistance

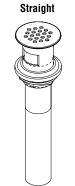
- · Concealed sensor package deters vandalism
- · Shank features anti-rotational locking nut
- · Vandal-resistant laminar flow device
- · Durable PVD finish is scratch resistant

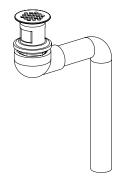
Water Supply

- · Operating water pressure range 20-125 psi
- Control module integrates choice of thermostatic mixing valve or tempered line valve to deliver tempered water
- Water source located outside of control module to prevent water damage to electrical components
- In-line filter included with mixing valve and tempered line valve to trap debris

Drain Assembly

- · Complete your faucet selection with an optional drain assembly
- Includes grid strainer
- · Available in a straight or ADA offset configuration





ADA Offset

© 2020 Bradley P.O. Box 309, Menomonee Falls, WI 53052-0309 800 BRADLEY (800 272 3539) +1 262 251 6000 bradleycorp.com



Model (select of	Additio	
S53-3500	Verge Faucet – Linea Series	Feature
Standard So	elections (must select one from each category)	
Activation Typ	e	AC Adapter when desirir
R	Touch-Free Dual Sensor Activation	& multi-feed
Water Supply	Type (select one)	(Electrical Pl
т	Navigator Thermostatic Mixing Valve	
L	Tempered Line Adapter	
Flow Type (sele	ct one)	
3	0.35 gpm Silicone Tip, (multiple individual laminar flow streams)	
5	0.5 gpm Silicone Tip, (multiple individual laminar flow streams)	
Finish Type (se	lect one)	
PC	Polished Chrome	
BB	Brushed Black Stainless	
BS	Brushed Stainless	
BZ	Brushed Bronze	
BR	Brushed Brass	
BN	Brushed Nickel	
Optional Se	lections (select one)	
Drain Assemb W/ Straight Tailpie	ly (includes strainer and tailpiece) <i>ce</i>	
269-1839	Grid Strainer with Polished Chrome Finish	
W/ ADA Offset Tail	piece	
269-1751	Grid Strainer with Polished Chrome Finish	
NONE	No Drain Assembly	
Transformer T	ype (select one)	
A14-029	AC Adapter - Electrical Plug Type B (one per faucet)	
NONE	No AC Adapter (battery box only)	

Additional Parts for Purchase (Purchased Separately)FeaturePart NumberAC Adapter Splitter Assembly accommodates up to 4 devices
when desiring a combination of multiple devices (faucet, soap,
& multi-feed soap tank assembly) and/or stations.
(Electrical Plug Type B)A14-031

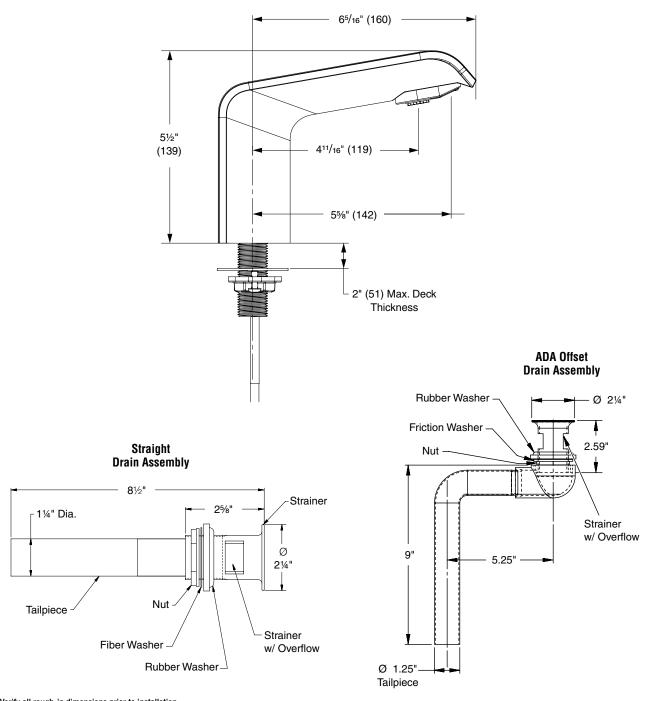
Verify all rough-in dimensions prior to installation. Consult local and national codes. Conformity and compliance to local and national codes is the responsibility of the installer.

Page 3 of 4 6/11/2020 This information is subject to change without notice. Bradley_Faucets_Linea_S53-3500 © 2020 Bradley P.O. Box 309, Menomonee Falls, WI 53052-0309 800 BRADLEY (800 272 3539) +1 262 251 6000 bradleycorp.com



Linea Series Faucet Dimensions

(mm)



Verify all rough-in dimensions prior to installation. Consult local and national codes. Conformity and compliance to local and national codes is the responsibility of the installer.

Page 4 of 4 6/11/2020 This information is subject to change without notice. Bradley_Faucets_Linea_S53-3500 © 2020 Bradley P.O. Box 309, Menomonee Falls, WI 53052-0309 800 BRADLEY (800 272 3539) +1 262 251 6000 bradleycorp.com